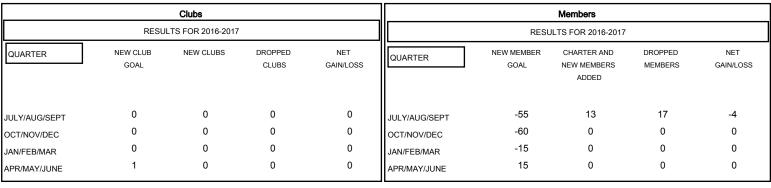


MONTHLY MEMBERSHIP PROGRESS REPORT

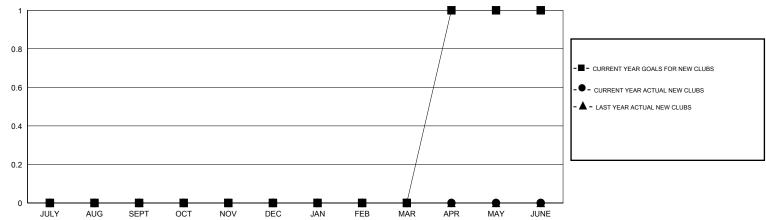
District 26 M6

Results as of: 8/31/2016

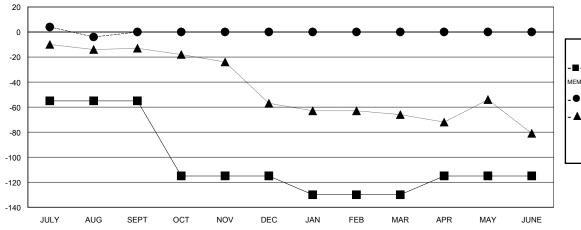
GMT: HAL GRIFFIN LOCATION MISSOURI GMT CA 1



GOALS AND ACTUAL NEW CLUBS CUMULATIVE



GOALS AND ACTUAL MEMBERS CUMULATIVE



_	CURRENT YEAR GOALS FOR NEW
1EMB	ERS

- CURRENT YEAR ACTUAL MEMBERS

- ▲ - LAST YEAR ACTUAL MEMBERS

DROPPED CLUBS: 0	
DROPPED MEMBERS	
DECEASED	2
CLUB CANCELLED	0
OTHER	15
TOTAL	17

10 CLUBS OF 46 ADDED 1 OR MORE NEW MEMBERS	GENDER DISTI MALE FEMALE	792 (70.59%) 330 (29.41%)	
CLICK HERE FOR HEALTH ASSESSMENT DATA	FAMILY UNIT MEMBE		245 121

NON-HEAD OF HOUSEHOLD

124